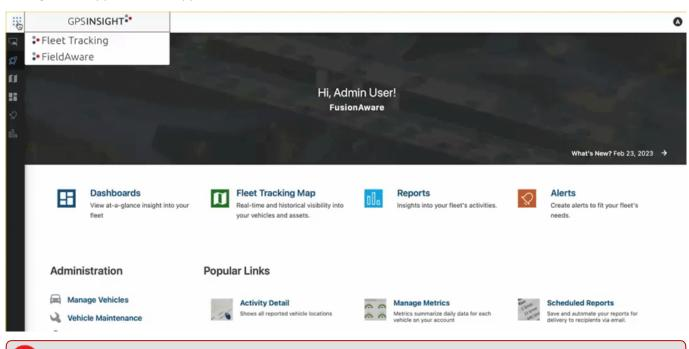
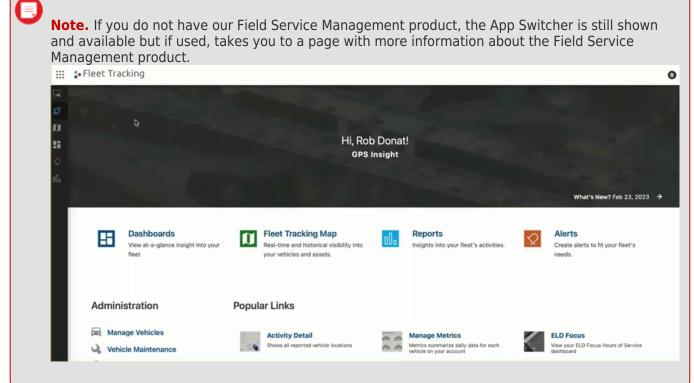
About the App Switcher



Link: https://help.gpsinsight.com/docs/about-the-app-switcher/ Last Updated: June 20th, 2022


You can use the App Switcher from the top bar of the Tracking Application to easily access your Field Service Management application (if applicable) and vice versa.





Using the App Switcher

How to use the App Switcher:



About the App Switcher



Link: https://help.gpsinsight.com/docs/about-the-app-switcher/ Last Updated: June 20th, 2022

A drop-down menu appears.

2. Click the application you would like to use.

The selected application opens.